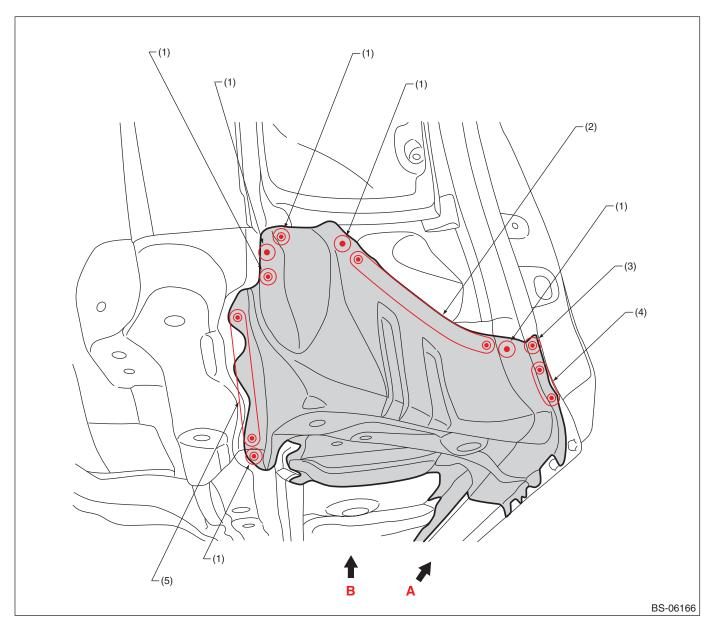
7-6. Toe Board Reinforcement (total replacement)

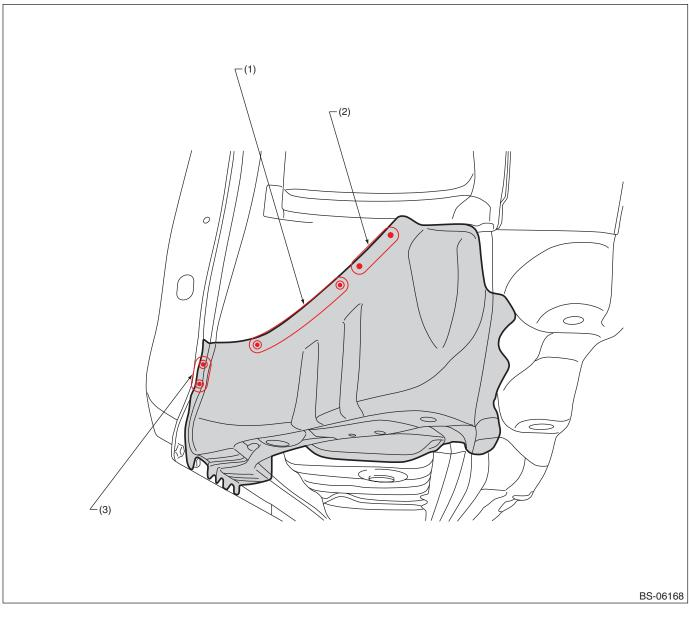
A: REMOVAL

• Overall view (LH)



- (1) 1 point (outside \cdot 1)
- (2) 6 points (outside · 1)
- (3) 1 point (inside · 1, belt sander)
- (4) 3 points (inside \cdot 1, belt sander)
- (5) 3 points (outside · 1)

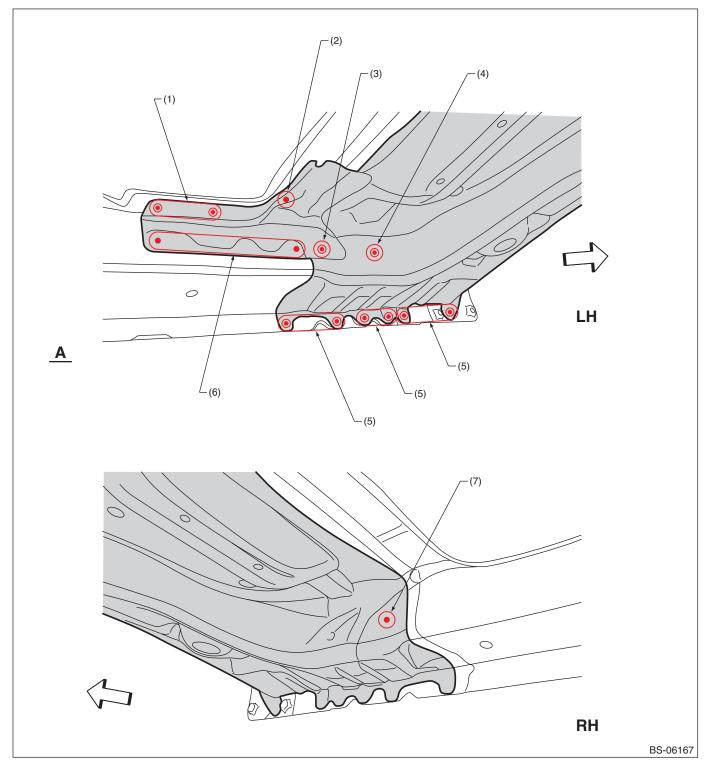
• (RH)



(1) 4 points (outside \cdot 1) (2) 3 points (outside \cdot 1) (3) 2 points (inside \cdot 1, belt sander)

Note: Designations in the RH diagram are the same as in the LH diagram, except for the indicated points.

• Views 1



- (1) 2 points (bottom · 1)
- (4) 1 point (inside \cdot 1, belt sander)
- 7) 1 point (inside · 1)

- (2) 1 point (bottom · 1)
- (3) 1 point (inside · 2)
- (5) 2 points (inside \cdot 1)
- (6) 4 points (inside · 1, belt sander)

Note: Designations in the RH diagram are the same as in the LH diagram, except for the indicated points.

Panel Replacement

• Views 2

